Disclaimer: The information on this page has not been checked by an independent person. Use this information at your own risk.

ROYMECH

Electrical Symbols

Easy Electrical Diagram Software. See Examples. Free Download! www.SmartDraw.com

<u>Symbols</u> Huge selection of Symbols items.

Yahoo.com

<u>Hydraulic Power Units</u> Custom HPU's - 0.5 to 1500hp

Atlantic Industrial Technologies www.aitzone.com

Hydraulic Pump

Free Hydraulic Pump info Find what you're looking for! www.HydraulicInfo.net

Home Drawing Page

Symbols used in Pneumatic / Hydraulic Circuit diagrams

The symbols shown below are generally based on

BS 2917-1:1993, ISO 1219-1:1991. Graphic symbols and circuit diagrams for fluid power systems and components. Specification for graphic symbols

Note: This is one standard identified by two numbers.

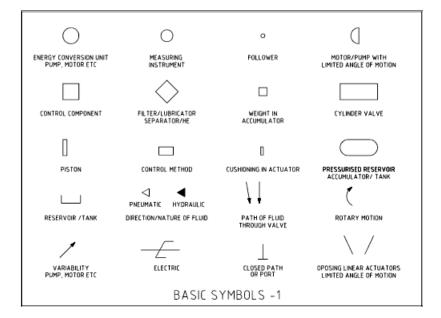
For information on production of circuit diagrams refer to

BS ISO 1219:1995. Fluid power systems and components. Graphic symbols and circuit diagrams. Circuit diagrams

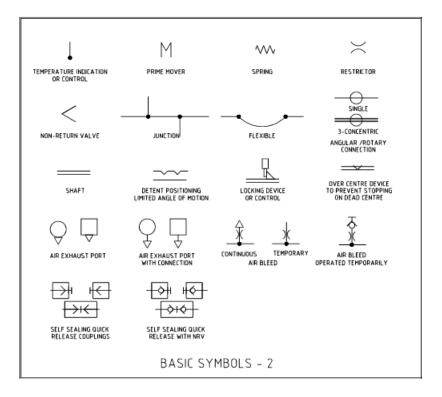
Diagrams of pneumatic and hydraulic components are produced using these symbols as building block combining functional symbols with symbols for variability and operation ...

Basic Symbols

Following are examples of the basic symbols

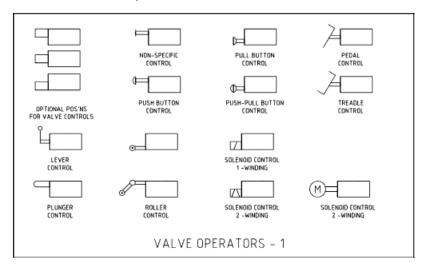


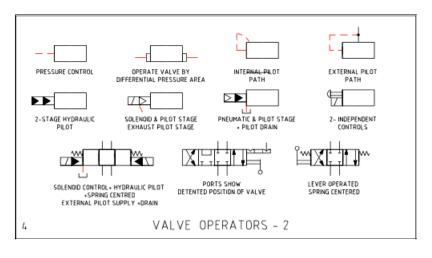
1 of 4 3/7/2008 1:48 PM



Valve Operators

Following are typical symbols associated with Valve Operators

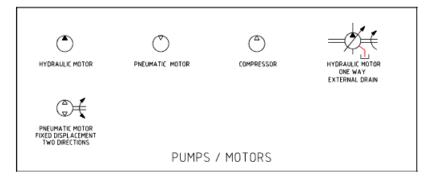




2 of 4 3/7/2008 1:48 PM

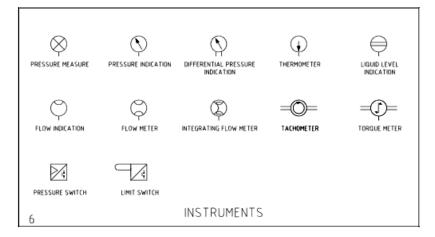
Energy Conversion Devices

Following are typical symbols associated with Pumps and Motors



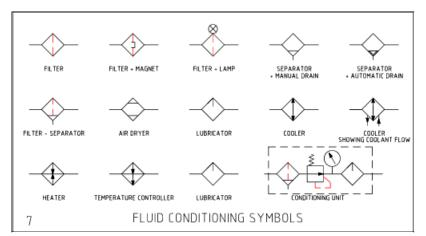
Instruments

Following are typical symbols associated with Instruments



Fluid Conditioning

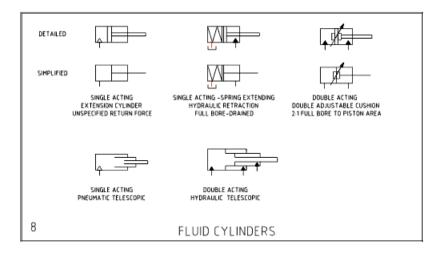
Following are typical symbols associated with Air Conditioning Units



Fluid Cylinders

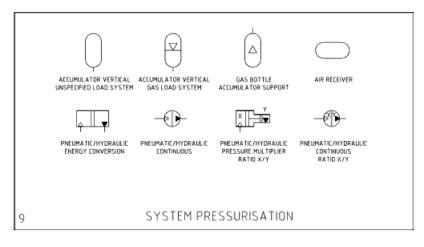
Following are typical symbols associated with Fluid Cylinders

3 of 4 3/7/2008 1:48 PM



System Pressurisation

Following are typical symbols associated with Fluid System Pressurisation



This Page is being developed

Home Drawing Page

Send Comments to Roy@roymech.co.uk

Last Updated 19/07/2005

4 of 4